



**Micro Commercial Components** 

Micro Commercial Components 20736 Marilla Street Chatsworth CA 91311 Phone: (818) 701-4933 Fax: (818) 701-4939

## **Features**

- Low Cost
- Low Forward Voltage Drop
- High Current Capability
- High Surge Current Capability
- Low Leakage

### **Maximum Ratings**

- Operating Temperature: -65°C to +175°C
- Storage Temperature: -65°C to +175°C
- Maximum Thermal Resistance; 10 °C/W Junction To Ambient

MCC	Device	Maximum	Maximum	Maximum
Catalog	Marking	Reccurrent	RMS	DC
Number	Note 1	Peak	Voltage	Blocking
		Reverse	-	Voltage
		Voltage		
MR750	Green	50V	35V	50V
MR751	Red	100V	70V	100V
MR752	White	200V	140V	200V
MR754	Orange	400V	280V	400V
MR756	Brown	600V	420V	600V
MR758	Silver	800V	560V	800V
MR7510	Blue	1000V	700V	1000V
MR760		1000V	700V	1000V

Note 1 : Different colors of cathode band on body denote the voltage rate. **Electrical Characteristics @ 25°C Unless Otherwise Specified** 

Average Forward Current	I <sub>F(AV)</sub>	6.0A	T <sub>A</sub> = 60°C
Peak Forward Surge Current	I <sub>FSM</sub>	400A	8.3ms, half sine
Maximum Instantaneous Forward Voltage	V <sub>F</sub>	0.9V 1.25V	I <sub>FM</sub> = 6.0A; T <sub>J</sub> = 25°C* I <sub>FM</sub> = 100A; T <sub>J</sub> = 25°C
Maximum DC Reverse Current At Rated DC Blocking Voltage	I <sub>R</sub>	25μΑ 1.0mA	$T_{J} = 25^{\circ}C$ $T_{J} = 100^{\circ}C$

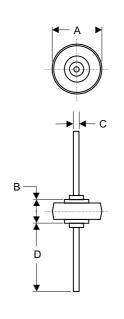
\*Pulse test: Pulse width 300  $\mu sec,$  Duty cycle 1%

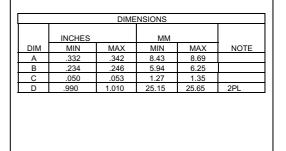
# www.mccsemi.com

## MR750 thru MR760

## 6 Amp Rectifier 50 - 1000 Volts

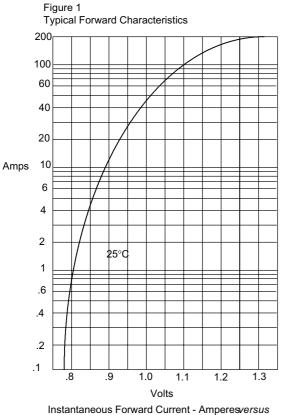
#### LEADED BUTTON





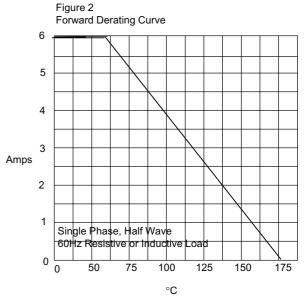
**Revision: 6** 

#### MR750 thru MR760

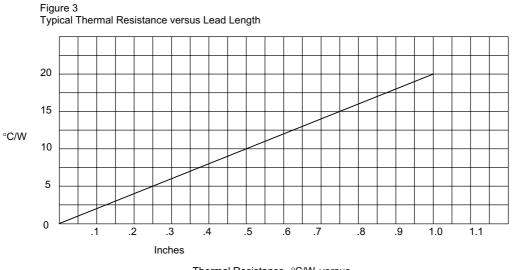


Instantaneous Forward Voltage - Volts





Average Forward Rectified Current - Amperes/ersus Ambient Temperature  $\ -^{\circ}C$ 

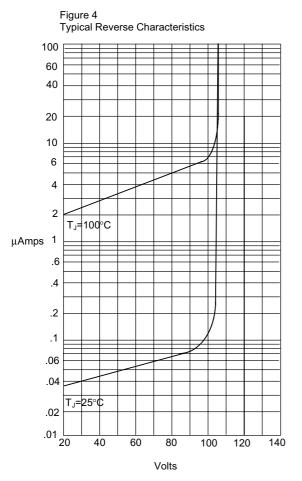


Thermal Resistance -°C/W versus Equal Lead Length To Heat Sink - Inches

# 

#### MR750 thru MR760





**Micro Commercial Components** Figure 5 Maximum Non-Repetitive Forward Surge Current 600 500 400 300 Amps 200 100 0 1 2 4 6 8 10 20 40 60 80 100 Cycles

> Peak Forward Surge Current - Amperesversus Number Of Cycles At 60Hz - Cycles

Instantaneous Reverse Leakage Current - MicroAmperesersus Percent Of Rated Peak Reverse Voltage - Volts





#### \*\*\*IMPORTANT NOTICE\*\*\*

Micro Commercial Components Corp . reserves the right to make changes without further notice to any product herein to make corrections, modifications , enhancements , improvements , or other changes .
Micro Commercial Components Corp . does not assume any liability arising out of the application or use of any product described herein; neither does it convey any license under its patent rights ,nor the rights of others . The user of products in such applications shall assume all risks of such use and will agree to hold Micro Commercial Components Corp . and all the companies whose products are represented on our website, harmless against all damages.

#### \*\*\*APPLICATIONS DISCLAIMER\*\*\*

Products offer by Micro Commercial Components Corp. are not intended for use in Medical,

Aerospace or Military Applications.

